

VITREOUS CHINA
TOILET **EF-21-310**



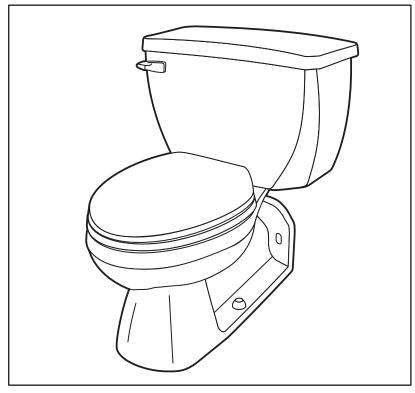
ULTRA FLUSH® 1.1 Pressure-Assist Toilet Elongated, Back Outlet

Features:

- Water Conservation 1.1 gpf (4.0 Lpf)
- Elongated Bowl
- Wall Waste Outlet
- Pressurized Flushing Action
- Close Coupled Flushometer Tank
- Siphon Jet
- Front Tank Lever
- 2 Bolt Caps

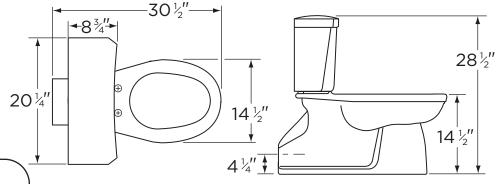
Dimensions:

Height28 1/2"
Width20 1/4"
Depth30 1/2"
Rough-in (vertical)4 $\frac{1}{4}$ "
Water Surface from Rim 4 $1/2$ "
Trapway (min)2"
Water Surface14" x 10 $\frac{1}{2}$ "
Water Seal3"
Shipping Weight101 lbs



Specifications: *Bowl*—#21-374 Elongated Seat not included

Tank-#EF-28-380



THIS FIXTURE QUALIFIES
ACCORDING TO ASME TEST
PROCEDURES AS A HIGH
EFFICIENCY TOILET (HET) WITH
AN AVERAGE CONSUMPTION OF
1.1 GPF OR LESS.



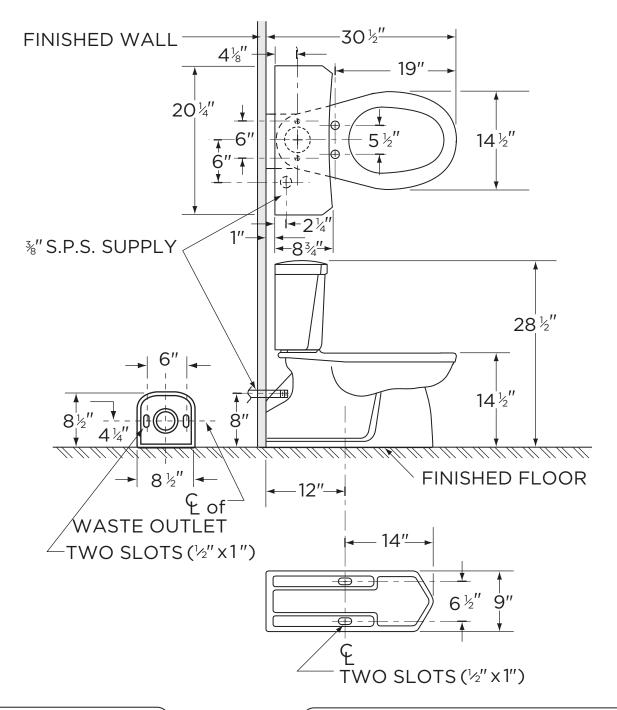




www.gerberonline.com

Job Name	
Date	
Model Specified	
Quantity	
Customer	
Contractor	
Architect/engineer	





NOTES:

All dimensions are in inches.

Illustrations may not be drawn to scale.

IMPORTANT:

Dimensions of fixtures are nominal and may vary within the range of tolerances established by ASME Standard A 112.19.2.

THIS FIXTURE QUALIFIES ACCORDING TO ASME TEST PROCEDURES AS A HIGH EFFICIENCY TOILET (HET) WITH AN AVERAGE CONSUMPTION OF 1.1 apf OR LESS.

VITREOUS CHINA TOILET