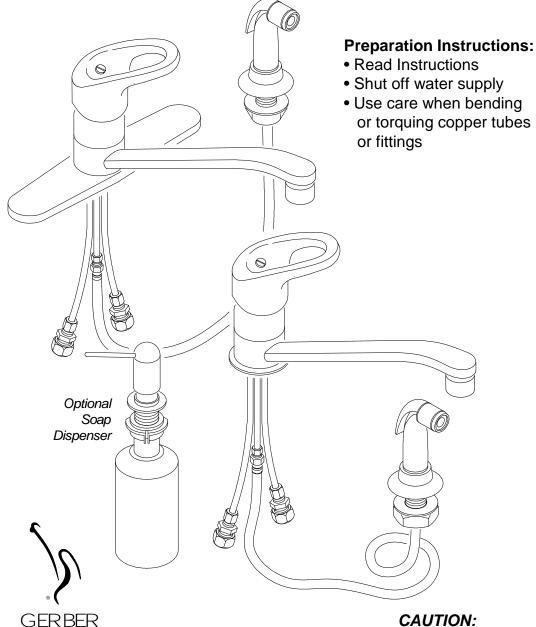
Instruction Manual

40-100 Series 40-101 Series

SINGLE HANDLE KITCHEN FAUCET



PROFESSIONALLY MADE, PROFESSIONALLY SOLD, **PROFESSIONALLY INSTALLED**

Gerber Plumbing Fixtures Corp. 4600 West Touhy Avenue, Lincolnwood, IL 60712 (847) 675-6570 fax: (847) 675-5192

www.gerberonline.com

CAUTION:

Do not use scouring pads, acid-based chemicals, or abrasive cleaners to clean your faucet! This will cause damage to the plated or painted finishes!

0008066

© 2002 Gerber Plumbing Fixtures Corp.

Kitchen Faucet Installation

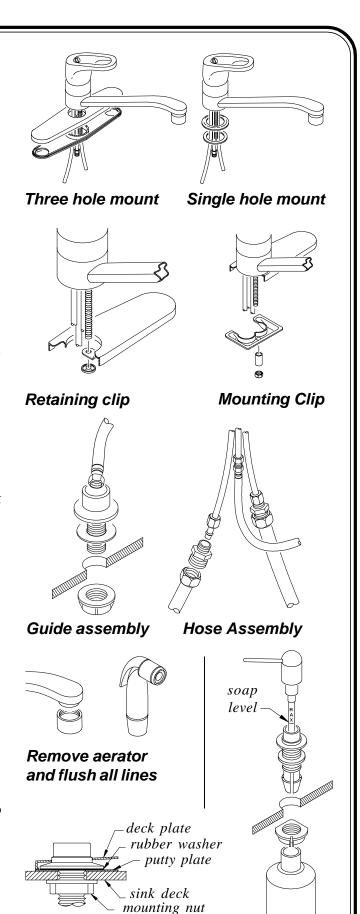
- 1. Turn off the hot and cold water supplies or the main supply line. To protect your sink and counter top from tool damage, place protective matting around the work area. For mounting faucet on sink ledge with three holes, position putty plate over center hole. For single hole center mount, position circular base with rubber gasket over hole.
- 2. Place faucet in it's normal mounted position and center over the putty plate. Don't straighten out the copper tubes. If threaded tube adapters are provided, install the faucet through the deck before attaching the adapters to the end of the tubes. For three hole deck plate installation, insert the threaded mounting screw through the deck plate tab and attach the retaining clip to the screw.
- 3. Slide the copper tubes through the sink deck hole with the threaded mounting screw to the front of you. From the underside of the sink, slip the mounting clip over the threaded mounting screw followed by the spacer. Use the hex nut to tighten the spacer and mounting screw. Use a 7/16 deep well socket to tighten.

<u>!</u> If you have a spray hose follow steps 5 and 6 and then return to step 4.

4. Connect the hot and cold water supply lines to the copper faucet tubes with compression or other acceptable connections. The cold inlet line is on the right as you face the faucet. Remove the aerator and flush lines for one minute.

Hose and Soap Dispenser

- 5. *For Spray Hose:* Install the hose guide using plumber's putty. Insert the hose guide through the chosen hole. From under the sink, attach the mounting nut and hand tighten.
- 6. Insert the spray hose down through the guide and thread to the spray tube fitting underneath the sink. Tighten both fittings with wrenches.
- 7. *For Soap Dispenser:* Place the rubber washer onto the connector. Insert the connector through the deck mounting hole. Attach the mounting nut / hand tighten.
- 8. Attatch the 15 Fl. oz. bottle onto the connector by passing the four lugs of the connector through the bottle neck. Fill the bottle through the connector top.
- 9. Insert the head pump and tube assembly into the connector and pump the head several times.



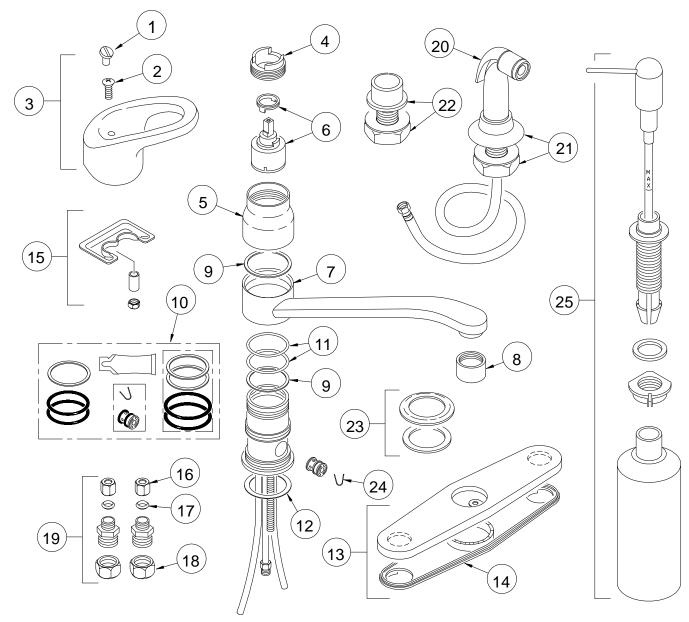
Deck plate assembly for:

2 and 3 hole hose guide & Soap connector

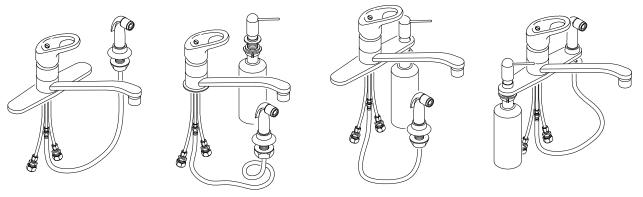
The Anatomy of Your GERBER Product See the next page for item identification. Thank you for buying GERBER products!

See the next page for item identification. Thank you for buying GERBER products!

NOTE: All ballooned items are serviceable parts. Any item not identified with a balloon must be purchased as a complete assembly.



Gerber has optional styles to meet your every need.



GERBEr Parts Identification Chart

Be sure that you're buying genuine Gerber replacement parts!

# DESCRIPTION UN-I	FINISHED CHR	OME or E	SISCUIT or	WHITE
1 HANDLE BUTTON 92-27	76			
2 HANDLE SCREW92-32	27			
3 HANDLE ASSEMBLY		512	A8-512	W8-512
4 NUT				
5 BRASS CAP		307	A3-307	.W3-307
6 CERAMIC CARTRIDGE 92-29	98			
7 SPOUT	93-3	310	A3-310	W3-310
8 AERATOR		316	A3-316	W3-316
9 FRICTION RING (QTY 2)				
10 O-RINGS & DIVERTER / CLIP S/A 98-52	25			
11 SPOUT O-RING (QTY 2)				
12 ESCUTCHEON FRICTION WASHER 93-30				
13 1 HOLE DK PLT & PTY PLT				
2 HOLE DK PLT & PTY PLT (SPRAY or DISPENSER)	98-5	503	A8-503	W8-503
3 HOLE DK PLT & PTY PLT (SPRAY and DISPENSER	?) 98-5	504	A8-504	W8-504
14 PUTTY PLATE 93-33	38			
15 MOUNTING KIT S/A	09			
16 FERRULE NUT 91-00	09			
17 FERRULE 91-00				
18 SUPPLY NUTS (QTY 2)	19			
19 CMPRSN TO IPS ADPTR KIT S/A 98-5				
20 SPRAY & HOSE		111	A4-111	W4-111
21 BLACK HOSE GUIDE & NUT W / FLANGE 98-36				
21 HOSE GUIDE & NUT W / FLANGE	98-3	361	A8-361	W8-361
22 HOSE GUIDE & NUT L / FLANGE				
23 SINGLE HOLE ROUND ESCUTCHEON AND GASKET		501	A8-501	W8-501
24 SPRING CLIP 90-1				
25 SOAP / LOTION DISPENSER	93-3	375	A3-375	W3-375

GERBER PLUMBING FIXTURES BRASS WARRANTY

LIMITED LIFETIME WARRANTY - RESIL-IENCE™ (PVD) FINISHES GPF warrants that products with Resilience™ (PVD) Polished Brass and Brushed Nickel finishes will be free from defects in material and workmanship of the finish for as long as it is owned by the original purchaser. If the Resilience (PVD) finish proves defective upon inspection by GPF after the unit has been returned, then GPF will repair or replace such part, at GPF's option, free of charge.

LIMITED LIFETIME WARRANTY - CERAMAFLOW CERAMIC DISC CAR-

TRIDGE - GPF warrants that the ceramic disc cartridge (the valve control of the faucet) will not leak or drip for as long as it is owned by the original purchaser. If the ceramic disc cartridge malfunctions or proves defective upon inspection by GPF after the valve has been returned, then GPF will repair or replace such part, at GPF's option, free of charge.

TEN (10) YEAR LIMITED WARRANTY - COMPRESSION/WASHERLESS CARTRIDGE -

GPF warrants that the washerless or compression type cartridge (the valve control of the faucet) will not leak or drip for a period of ten (10) years from the date of original purchase, as shown on the original consumer-purchaser's receipt. If the washerless or compression type cartridge malfunctions or proves defective upon inspection by GPF after the valve has been returned, during the 10-year warranty period, then GPF will repair or replace such part, at GPF's option free of charge. This Ten (10) Year Limited Warranty only applies to repair or replacement of defective washerless or compression type cartridges. Normal wear of washers, seats, o-rings, sealants and lubricants is not subject to the 10-Year Warranty.

TWO (2) YEAR LIMITED WARRANTY ON OTHER PARTS -

GPF warrants to the original consumer-purchaser of this product that for a period of two (2) years from the date of original purchase, this product will be free from defects in material and workmanship under normal, reasonable use in accordance with product instructions. All faucets installed in accepted commercial installations carry a one (1) year limited warranty.

All labor, shipping, and freight costs and any other charges incidental to warranty and service are to be borne by the original consumer-purchaser. GPF agrees, at GPF's option, to repair or replace this product or any part thereof, which proves, upon inspection by GPF after such product is returned, to be defective in material or workmanship.

GPF will not be liable for any labor, shipping, freight, or any other charges incurred by the original consumer-purchaser in acting upon the above warranties. Installation or use of the faucet or valve not in accordance with product instructions or improper use, abuse or neglect of, or accident to, the faucet or valve will void the above warranties.

To receive replacement or repair of either the ceramic disc cartridge, washerless or compression type cartridge or another part of this product, send the defective part, together with the original sales receipt or a copy thereof, showing the date of purchase, to:

Gerber Plumbing Fixtures Corp. 1514 W. Washington Street Delphi IN 46923 ATTN: Customer Service or call: (847) 675-6570

If the Federal Consumer Product Warranties Act applies to the original purchaser of this product, then any implied warranties which may be applicable under state law, such as any implied warranty of merchantability or any implied warranty of fitness for a particular purpose, are limited with respect to the ceramic disc cartridge to twenty (20) years, washerless or compression type cartridge to ten (10) years and with respect to all other parts to two (2) years.

Other than as described above, GPF disclaims any and all other warranties, express or implied, including any warranties of merchantability or fitness for a particular purpose. In no event shall Gerber Plumbing Fixtures Corp. be liable to anyone for incidental or consequential damages.

The above warranties give you specific legal rights, and you may also have other rights which vary from state to state. Certain federal and state laws may limit or disallow disclaimers of incidental or consequential damages and/or limitations on implied warranties. December 2000