



MAXWELL® Oval Self-Rimming Lavatory

Features:

- Outer Dimensions: 21" x 17 7/8"
- Inner Dimensions: 16"x 10-7/8"
- 1 Hole (12-831-CH)
- 4" Centers (12-834-CH)
- 8" Centers (12-838-CH)
- Concealed Front Overflow
- White and Biscuit
- ADA Compliant

Dimensions:

Height	8 1/2"
Width	21"
Depth	17 7/8"
Shipping Weight	20 lbs

Catalog Numbers:

• 12-831/12-834/12-838

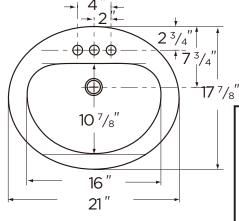
Gerber heavyweight ctn. (20/skid)

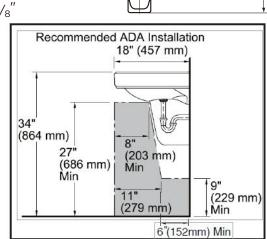
• 12-831-CH/12-834-CH/12-838-CH

Trapezoid ctn. (24/skid)



12-834-CH Shown



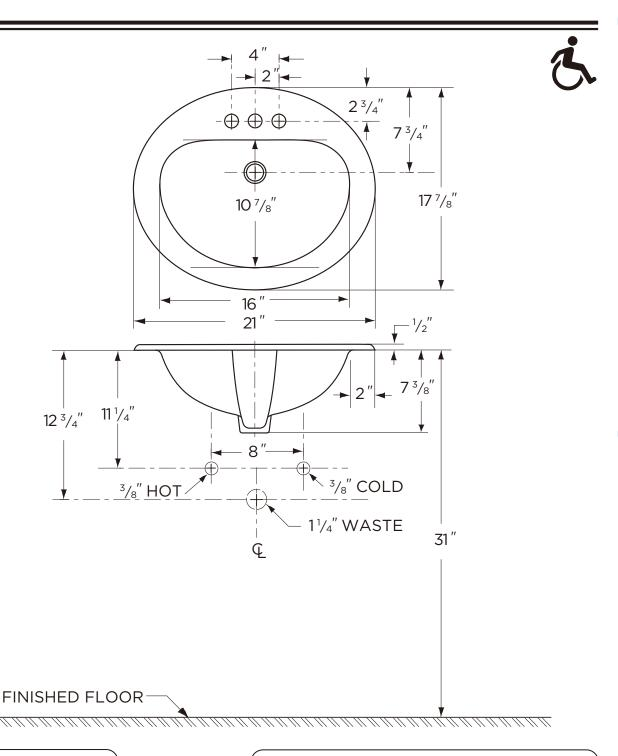






www.gerberonline.com





NOTES:

All dimensions are in inches.

Illustrations may not be drawn to scale.

IMPORTANT:

Dimensions of fixtures are nominal and may vary within the range of tolerances established by ASME Standard A 112.19.2.

LAVATORY 08/17 VITREOUS CHINA